

AN INTELLIGENT HYBRID ENERGY MANAGEMENT SYSTEM FOR A SMART HOUSE CONSIDERING BIDIRECTIONAL POWER FLOW AND VARIOUS EV CHARGING TECHNIQUES

Asmiya.E¹, Ranjithkumar.G²& Arun Prasath.N³ & Kaleeswari.N⁴

¹Research Scholar, EASA College of Engineering and Technology, Coimbatore, Tamil Nadu, India ²Assistant Professor, Department of EEE, EASA College of Engineering and Technology, Coimbatore, Tamil Nadu, India ³Senior Assistant Professor, Department of ECE, EASA College of Engineering and Technology, Coimbatore, Tamil Nadu, India

⁴ Professor, Department of ECE, EASA College of Engineering and Technology, Coimbatore, Tamil Nadu, India

Received: 15 Sep 2023

Accepted: 15 Sep 2023

Published: 27 Sep 2023

ABSTRACT

Compelled by environmental and economic reasons and facilitated by modern technological advancements, the share of hybrid energy systems (HES) is increasing at modern smart house (SH) level. This work proposes an intelligent hybrid energy management system (IHEMS) for an SH connected to a power network that allows a bidirectional power flow. The SH has electrical and thermal power loops, and its main components include renewable energy from wind and photovoltaics, electric vehicle (EV), battery energy storage system, a fuel cell which serves as a micro-combined heat and power system, and a boiler. The proposed IHEMS models the components of the SH, defines their constraints, and develops an optimization model based on the real coded genetic algorithm. The key features of the developed IHEMS are highlighted under six simulation cases considering different configurations of the SH components. Moreover, the standard EV charging techniques are compared, and it is observed that the charging method which is flexible in timing and power injection to the EV is best suited for the economic operation of the SH. The simulation results reveal that the proposed IHEMS minimizes the 24-hour operational cost of the SH by optimally scheduling the energy resources and loads.

KEYWORDS: EV, IHEMS, Renewable Energy, Hybrid Energy Systems.

INTRODUCTION

As electric distribution technology steps into the next century, many trends are becoming noticeable that will change the requirements of energy delivery. These modifications are being driven from both the demand side where higher energy availability and efficiency are desired and from the supply side where the integration of distribute generation and peaks having technologies must be accommodated. Power systems currently undergo considerable change in operating requirements mainly as a result of deregulation and due to an increasing amount of distributed energy resources (DER). In many cases DERs include different technologies that allow generation in small scale (micro sources) and some of them take advantage of renewable energy resources (RES) such as solar, wind or hydro energy. Having micro sources close to the load has the advantage of reducing transmission losses as well as preventing network congestions. Moreover, the possibility of having a power supply interruption of end-customers connected to a low voltage (LV) distribution grid (in

Impact Factor(JCC): 6.4687 – This article can be downloaded from <u>www.impactjournals.us</u>

Europe 230 V and in the USA 110 V) is diminished since adjacent micro sources, controllable loads and energy storage systems can operate in the islanded mode in case of severe system disturbances. This is identified nowadays as a microgrid. Figure 1.1 depicts a typical microgrid. The distinctive microgrid has the similar size as a low voltage distribution feeder and will rare exceed a capacity of 1 MVA and a geographic span of 1 km. Generally more than 90% of low voltage domestic customers are supplied by underground cable when the rest is supplied by overhead lines. The microgrid often supplies both electricity and heat to the customers by means of combined heat and power plants (CHP), gas turbines, fuel cells, photovoltaic (PV) systems, wind turbines, etc. The energy storage systems usually include batteries and flywheels. The storing device in the microgrid is equivalent to the rotating reserve of large generators in the conventional grid which ensures the balance between energy generation and consumption especially during rapid changes in load or generation. From the customer point of view, microgrids deliver both thermal and electricity requirements and in addition improve local reliability, reduce emissions, improve power excellence by supportive voltage and reducing voltage dips and potentially lower costs of energy supply. From the utility viewpoint, application of distributed energy sources can potentially reduce the demand for distribution and transmission facilities. Clearly, distributed generation located close to loads will reduce flows in transmission and distribution circuits with two important effects: loss reduction and ability to potentially substitute for network assets. In addition, the presence of generation close to demand could increase service quality seen by end customers. Microgrids can offer network support during the time of stress by relieving congestions and aiding restoration after faults. The development of microgrids can contribute to the reduction of emissions and the mitigation of climate changes. This is due to the availability and developing technologies for distributed generation units are based on renewable sources and micro sources that are characterized by very low emissions. There are various advantages offered by microgrids to end-consumers, utilities and society, such as: improved energy efficiency, minimized overall energy consumption, reduced greenhouse gases and pollutant emissions, improved service quality and reliability, cost efficient electricity infrastructure replacement. Technical challenges linked with the operation and controls of microgrids are immense. Ensuring stable operation during network disturbances, maintaining stability and power quality in the islanding mode of operation necessitates the improvement of sophisticated control strategies for microgrids inverters in order to provide stable frequency and voltage in the presence of arbitrarily varying loads. In light of these, the microgrid concept has stimulated many researchers and attracted the attention of governmental organizations in Europe, USA and Japan. Nevertheless, there are various technical issues associated with the integration and operation of microgrids. Protection system is one of the major challenges for microgrid which must react to both main grid and microgrid faults. The protection system should cut off the microgrid from the main grid as rapidly as necessary to protect the microgrid loads for the first case and for the second case the protection system should isolate the smallest part of the microgrid when clears the fault. A segmentation of microgrid, i.e. a design of multiple islands or sub microgrids must be supported by micro source and load controllers. In these conditions problems related to selectivity (false, unnecessary tripping) and sensitivity (undetected faults or delayed tripping) of protection system may arise. Mainly, there are two main issues concerning the protection of microgrids, first is related to a number of installed DER units in the microgrid and second is related to an availability of a sufficient level of short-circuit current in the islanded operating mode of microgrid since this level may substantially drop down after a disconnection from a stiff main grid. In the authors have made short-circuit current calculations for radial feeders with DER and studied that short- circuit currents which are used in over-current (OC) protection relays depend on a connection point of and a feed-in power from DER. The directions and amplitudes of short circuit currents will vary because of these conditions. In reality the operating conditions of microgrid are persistently varying because of the intermittent micro sources (wind and solar) and periodic load variation. Also the network topology can be changed frequently which aims to minimize loss or to achieve other economic or operational targets. In addition controllable islands of different size and content can be formed as a result of faults in the main grid or inside microgrid. In such 4 situations a loss of relay coordination may happen and generic OC protection with a single setting group may become insufficient, i.e. it will not guarantee a selective operation for all possible faults. Hence, it is vital to ensure that settings chosen for OC protection relays take into account a grid topology and changes in location, type and amount of generation. Otherwise, unwanted operation or failure may occur during necessary condition. To deal with bi-directional power flows and low short- circuit current levels in microgrids dominated by micro sources with power electronic interfaces a new protection philosophy is essential, where setting parameters of relays must be checked/updated periodically to make sure that they are still appropriate.

LITERATURE SURVEY

The popularity of distributed generation systems is growing faster from last few years because of their higher operating efficiency and low emission levels. Distributed generators make use of several microsources for their operation like photovoltaic cells, batteries, micro turbines and fuel cells. During peak load hours DGs provide peak generation when the energy cost is high and stand by generation during system outages. Microgrid is built up by combining cluster of loads and parallel distributed generation systems in a certain local area. Microgrids have large power capacity and more control flexibility which accomplishes the reliability of the system as well as the requirement of power quality. Operation of microgrid needs implementation of high performance power control and voltage regulation algorithm [1]-[5]. To realize the emerging potential of distributed generation, a system approach i.e. microgrid is proposed which considers generation and associated loads as a subsystem. This approach involves local control of distributed generation and hence reduces the need for central dispatch. During disturbances by islanding generation and loads, local reliability can be higher in microgrid than the whole power system. This application makes the system efficiency double. The current implementation of microgrid incorporates sources with loads, permits for intentional islanding and use available waste heat of power generation systems [6].

Microgrid operates as a single controllable system which offers both power and heat to its local area. This concept offers a new prototype for the operation of distributed generation. To the utility microgrid can be regarded as a controllable cell of power system. In case of faults in microgrid, the main utility should be isolated from the distribution section as fast as necessary to protect loads. The isolation depends on customer's load on the microgrid. Sag compensation can be used in some cases with isolation from the distribution system to protect the critical loads [2]. The microgrid concept lowers the cost and improves the reliability of small scale distributed generators. The main purpose of this concept is to accelerate the recognition of the advantage offered by small scale distributed generators like ability to supply waste heat during the time of need. From a grid point of view, microgrid is an attractive option as it recognizes that the nation's distribution system is extensive, old and will change very slowly. This concept permits high penetration of distribution generation without requiring redesign of the distribution system itself [7]. The microgrid concept acts as solution to the problem of integrating large amount of micro generation without interrupting the utility network's operation. The microgrid or distribution network subsystem will create less trouble to the utility network than the conventional micro generation if there is proper and intelligent coordination of micro generation and loads. In case of disturbances on the main network, microgrid could potentially disconnect and continue to operate individually, which helps in improving power quality to the consumer [8].

Impact Factor(JCC): 6.4687 – This article can be downloaded from www.impactjournals.us

11

With advancement in DGs and microgrids there is development of various essential power conditioning interfaces and their associated control for tying multiple micro sources to the microgrid, and then tying the microgrids to the traditional power systems. Microgrid operation becomes highly flexible, with such interconnection and can be operated freely in the grid connected or islanded mode of operation. Each micro source can be operated like a current source with maximum power transferred to the grid for the former case. The islanded mode of operation with more balancing requirements of supply-demand would be triggered when the main grid is not comparatively larger or is simply disconnected due to the occurrence of a fault. Without a strong grid and a firm system voltage, each micro source must now regulate its own terminal voltage within an allowed range, determined by its internally generated reference. The microsource thus appears as a controlled voltage source, whose output should rightfully share the load demand with the other sources. The sharing should preferably be in proportion to their power ratings, so as not to overstress any individual entity [9].

The installation of distributed generators involves technical studies of two major fields. First one is the dealing with the influences induced by distributed generators without making large modifications to the control strategy of conventional distribution system and the other one is generating a new concept for utilization of distributed generators. The concept of the microgrid follows the later approach. There includes several advantages with the installation of microgrid. Efficiently microgrid can integrate distributed energy resources with loads.Microgrid considered as a 'grid friendly entity' and does not give undesirable influence to the connecting distribution network i.e. operation policy of distribution grid does not have to be modified. It can also operate independently in the occurrence of any fault. In case of large disturbances there is possibility of imbalance of supply and demand as microgrid does not have large central generator. Also microgrid involves different DERs. Even if energy balance is being maintained there continues undesirable oscillation [10].

Existing System

A hybrid ac/dc micro grid to reduce the processes of multiple dc-ac-dc or ac-dc-ac conversions in an individual ac or dc grid is used in existing systems. The hybrid grid consists of both ac and dc networks connected together by multibidirectional converters. AC sources and loads are connected to the ac network whereas dc sources and loads are tied to the dc network. Energy storage systems can be connected to dc or ac links. Uncertainty and intermittent characteristics of wind speed, solar irradiation level, ambient temperature, and load are also considered in system control and operation.

Disadvantages

- 1. Has feeder based losses
- 2. voltage sagging.

Proposed System

The concept of microgrid is considered as a collection of loads and micro sources which functions as a single controllable system that provides both power and heat to its local area. This idea offers a new paradigm for the definition of the distributed generation operation. To the utility the microgrid can be thought of as a controlled cell of the power system. For example this cell could be measured as a single dispatch able load, which can reply in seconds to meet the requirements of the transmission system. To the customer the microgrid can be planned to meet their special requirements; such as, enhancement of local reliability, reduction of feeder losses, local voltages support, increased efficiency through use waste heat, voltage sag correction. The main purpose of this concept is to accelerate the recognition of the advantage offered by

small scale distributed generators like ability to supply waste heat during the time of need. The microgrid or distribution network subsystem will create less trouble to the utility network than the conventional micro generation if there is proper and intelligent coordination of micro generation and loads. Microgrid considered as a 'grid friendly entity" and does not give undesirable influences to the connecting distribution network i.e. operation policy of distribution grid does not have to be modified

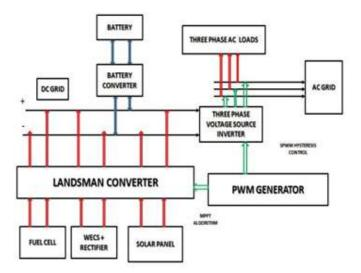


Figure 1: A Hybrid AC/DC Microgrid System Bock Diagram.

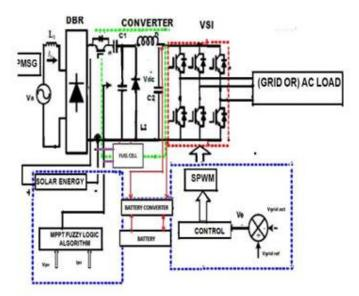


Figure 2: Hybrid AC/DC Microgrid System Circuit Diagram.

The configuration of the hybrid system is shown in Figure 4.1 where various AC and DC sources and loads are connected to the corresponding AC and DC networks. The AC and DC links are linked together through two transformers and two four quadrant operating three phase converters. The AC bus of the hybrid grid is tied to the utility grid. Figure 2 describes the hybrid system configuration which consists of AC and DC grid. The AC and DC grids have their

corresponding sources, loads and energy storage elements, and are interconnected by a three phase converter. The AC bus is connected to the utility grid through a transformer and circuit breaker. In the proposed system, PV arrays are connected to the DC bus through boost converter to simulate DC sources. A PMSG wind generation system is connected to AC bus to simulate AC sources. A battery with bidirectional DC/DC converter is connected to DC bus as energy storage. A variable DC and AC load are connected to their DC and AC buses to simulate various loads. PV modules are connected in series and parallel. As solar radiation level and ambient temperature changes the output power of the solar panel alters. A capacitor C is added to the PV terminal in order to suppress high frequency ripples of the PV output voltage. The bidirectional DC/DC converter is designed to maintain the stable DC bus voltage through charging or discharging the battery when the system operates in the autonomous operation mode. The three converters (boost converter, main converter, and bidirectional converter) share a common DC bus. A wind generation system consists of doubly fed induction generator (PMSG) with back to back AC/DC/AC PWM converter connected between the rotor through slip rings and AC bus. The AC and DC buses are coupled through a three phase transformer and a main bidirectional power flow converter to exchange power between DC and AC sides. The transformer helps to step up the AC voltage of the main converter to utility voltage level and to isolate AC and DC grids.

SIMULATION RESULTS

A hybrid microgrid is simulated using MATLAB/SIMULINK environment. The operation is carried out for the grid connected mode. Along with the hybrid microgrid, the performance of the doubly fed induction generator, photovoltaic system is analyzed. The solar irradiation, cell temperature and wind speed are also taken into consideration for the study of hybrid microgrid.

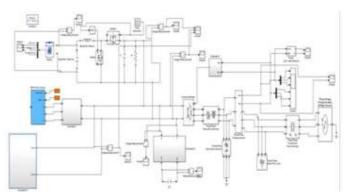


Figure 3: Circuit design.


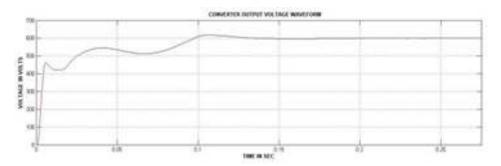


Figure 4: Solar panel output wave form.



15

Figure 5: Landsman Converter Output Waveform.




Figure 6: Wind System Output AC Voltage Waveform.




Figure 7: Wind System Output DC Voltage Waveform.




Figure 8: Battery Output dc Voltage Waveform.




Figure 9: Three Phase Voltage Source Inverter Input and Output Waveform.

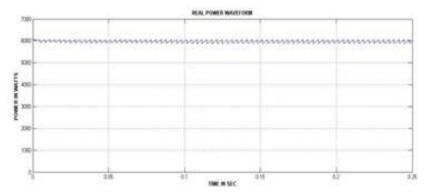


Figure 10: FFT Analysis for Grid Current Waveform.

CONCLUSIONS

The modelling of hybrid microgrid for power system configuration is done in MATLAB/SIMULINK environment. The present work mainly includes the grid tied mode of operation of hybrid grid. The models are developed for all the converters to maintain stable system under various loads and resource conditions and also the control mechanism are studied. MPPT fuzzy algorithm is used to harness maximum power from DC sources and to coordinate the power exchange between DC and AC grid. Although the hybrid grid can diminish the processes of DC/AC and AC/DC conversions in an individual AC or DC grid, there are many practical problems for the implementation of the hybrid grid based on the current AC dominated infrastructure. The efficiency of the total system depends on the diminution of conversion losses and the increase for an extra DC link. The hybrid grid can provide a reliable, high quality and more efficient power to consumer. The hybrid grid may be feasible for small isolated industrial plants with both PV systems and wind turbine generator as the major power supply.

REFERENCES

- S. Bose, Y. Liu, K. Bahei-Eldin, J.de Bedout, and M. Adamiak, "Tie line Controls in Microgrid Applications," in iREP Symposium Bulk Power System Dynamics and Control VII, Revitalizing Operational Reliability, pp. 1-9, Aug. 2007.
- 2. R. H. Lasseter, "MicroGrids," in Proc. IEEE-PES'02, pp. 305-308, 2002.
- 3. Michael Angelo Pedrasa and Ted Spooner, "A Survey of Techniques Used to Control Microgrid Generation and Storage during Island Operation," in AUPEC, 2006.

16

- 4. F. D. Kanellos, A. I. Tsouchnikas, and N. D. Hatziargyriou, "Microgrid Simulation during Grid-Connected and Islanded Mode of Operation," in Int. Conf. Power Systems Transients (IPST'05), June. 2005.
- 5. Y. W. Li, D. M. Vilathgamuwa, and P. C. Loh, Design, analysis, and real-time testing of a controller for multi bus microgrid system, IEEE Trans. Power Electron., vol. 19, pp. 1195-1204, Sep. 2004.
- 6. R. H. Lasseter and P. Paigi, "Microgrid: A conceptual solution," in Proc. IEEEPESC' 04, pp. 4285-4290, 2004.
- 7. F. Katiraei and M. R. Iravani, "Power Management Strategies for a Microgrid with Multiple Distributed Generation Units," IEEE trans. Power System, vol. 21, no. 4, Nov. 2006.
- 8. P. Piagi and R. H. Lasseter, "Autonomous control of microgrids," in Proc. IEEE-PES'06, 2006, IEEE, 2006.
- 9. M. Barnes, J. Kondoh, H. Asano, and J. Oyarzabal, "Real- World MicroGrids- an Overview," in IEEE Int. Conf. Systems of Systems Engineering, pp.1-8, 2007.
- Chi Jin, Poh Chiang Loh, Peng Wang, Yang Mi, and Frede Blaabjerg, "Autonomous Operation of Hybrid AC-DC Microgrids," in IEEE Int. Conf. Sustainable Energy Technologies, pp. 1-7, 2010.
- 11. N.Arun Prasath, Dr.N.Kaleeswari, "A Novel Beam Forming algorithm for Massive MIMO System Using Kalman Formulation with Deep Learning ",International Journal of Research in Engineering and Technology (IMPACT)", ISSN :2347-4599,Vol 10,Issue 6, PP 09-16,June -2022.
- N.Arun Prasath, Dr.N.Kaleeswari, "Arduino Based Buck Boost Converter for Effectual Solar Panel Applications ",International Journal of Research in Engineering and Technology (IMPACT)", ISSN :2347-4599, Vol 10, Issue 8 ,PP 09-14, August-2022.
- 13. N.Arun Prasath, R.Manivannan, "Comparison of Single Switched Cascaded Converter and Boost Converter in Optimizing the use of Solar Panels", International Journal of Research in Engineering and Technology(IMPACT)", ISSN :2347-4599, Vol 10, Issue 8, PP 01-08, August-2022.
- N.Arun Prasath, Dr.N.Kaleeswari, "Cascaded H Bridge Multilevel Inverter based Grid Integrated Solar System", International Journal of Research in Engineering and Technology(IMPACT)", ISSN :2347-4599, Vol 10, Issue 8, PP 15-20, August-2022.
- 15. N.Arun Prasath, N.Kumaresan, "An Enhanced Wireless Data Acquisition for Real Time-Applications, "European Journal for Scientific Research(EJSR), Vol.85, Issue 1, pp 110-116, 2012.